

# FOR USE IN GIGE VISION™ APPLICATIONS

### PART NUMBER REFERENCE



#### **Select Profile Type:**

\*Standard Dimension Type: 90 = V \*Extended Dimension Type: 110 = A

## Select Connector Type: End "1" (See Pg. 2)

RJ45 Straight = 1 RJ45 VRT. w/Thumbscrews = 2 RJ45 HOR. w/Thumbscrews = 3

RJ45 Straight Industrial IP67 = 4

RJ45 R/A DOWN w/Clip = 5

RJ45 VRT. R/A DOWN w/Recessed Screws = 6 RJ45 HOR. R/A Up w/Thumbscrews = 7

RJ45 HOR. R/A Down w/Thumbscrews = 8

RJ45 VRT. RIGHT Exit w/Thumbscrews = 9 RJ45 VRT. LEFT Exit w/Thumbscrews = 10 RJ45 HOR. RIGHT EXIIT w/Recessed Screws = 11

RJ45 HOR. LEFT Exit w/Recessed Screws = 12

M12 X-Coded 10Gig Male = 13

M12 90° Angle -Coded 10 Gig Male = 14

M12 X-Coded 10Gig Female = 15

M12 90° Angle –Coded 10 Gig Female = 16

RJ45 Jack = 17

RJ45 Slim Line = 18 IX-10A Industrial Ethernet = 19

#### **Cable Type Options: \***

SSTP (CAT 6) = 1

C-Track Cable (CAT 5e) = 4

Industrial (CAT 6a) = 7

Industrial (CAT 5e) = 2

Robotic (CAT 5e) = 5

Ind. HiFlex (CAT 5e) = 8

Extended Distance (CAT 6) = 3

10 GIG Robotic (CAT 6a) = 6

### **Select Connector Type: End "2"**

RJ45 Straight = 1

RJ45 VRT. w/Thumbscrews = 2 RJ45 HOR. w/Thumbscrews = 3

RJ45 Straight Industrial IP67 = 4

RJ45 R/A DOWN w/Clip = 5

RJ45 VRT. R/A DOWN w/Recessed Screws = 6

HOR. R/A Up w/Thumbscrews = 7 HOR. R/A Down w/Thumbscrews = 8

RJ45 VRT. RIGHT Exit w/Thumbscrews = 9

RJ45 VRT. LEFT Exit w/Thumbscrews = 10

RJ45 HOR. RIGHT EXIIT w/Recessed Screws = 11

RJ45 HOR. LEFT Exit w/Recessed Screws = 12

M12 X-Coded 10Gig Male = 13

M12 90° Angle -Coded 10 Gig Male = 14

M12 X-Coded 10Gig Female = 15 M12 90° Angle -Coded 10 Gig Female = 16

RJ45 Jack = 17

RJ45 Slim Line = 18

IX-10A Industrial Ethernet = 19

## Length in Meters: 1 - 100\*

#### **NOTES:**

- \*Cable type #: 3 is suitable up to 100 meters, all other cable types are suitable up to 60 meters in length.
- \*Connectors #: 5-12 & 17-19, are not compatible with cable types #: 7 & 8.
- \*Connector type #: 19 is only suitable with cable type #: 2.

#### **PHYSICAL**:

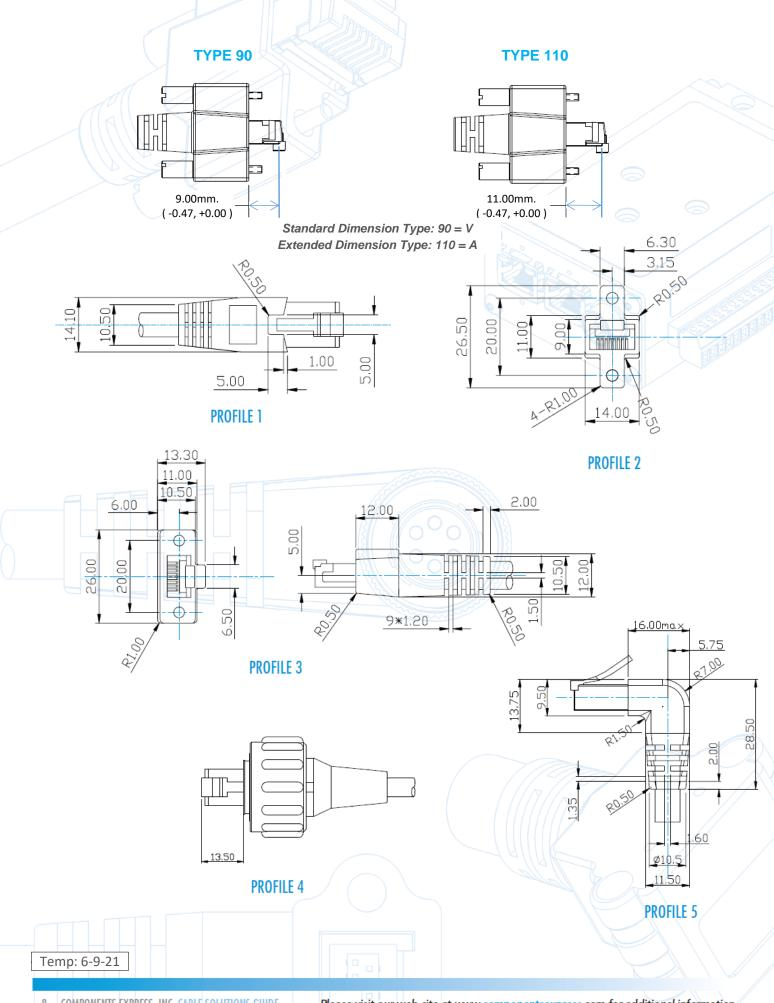
- Cable Color: Black, Violet or Teal
- Shell Color: Black
- Shell Construction: Where applicable -Pre-molded in Polyethylene and over-molded in black PVC.
- Fully shielded.
- Cable Construction: Meets EIA/TIA standards, category performance certified.

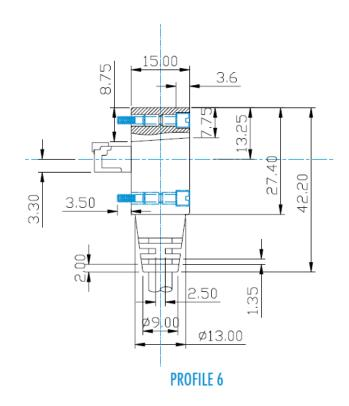
Temp: 6-9-21

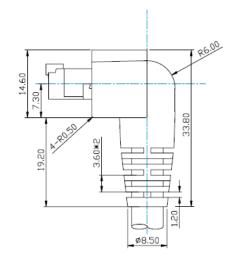
#### **CONNECTOR TYPES:**



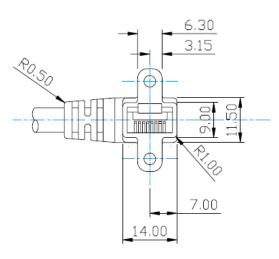
Temp: 6-9-21



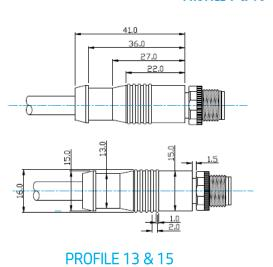




PROFILE 7 & 8



PROFILE 9 & 10



2.50 9.30 2.00 2.00 3.50 18.00

**PROFILE 11 & 12** 

#### **Additional Dimensional Information:**

For additional information regarding the physical dimensions of our connector profiles, please visit our Web-Site: <a href="https://www.ComponentsExpress.com">www.ComponentsExpress.com</a> or ask one our sales associates and we will be happy to assist.

Temp: 6-9-21